Digimon World 2 Strategy Guide

by Tony See

A game from Bandai from Playstation Digimon World 2 strategy guide By Tony See Seedongsheng@hotmail.com

I have played this game for many weeks and see many rumours about this game. That influenced me to design this guide because many people are confused about the evolution of the digimon and how to destroy the barrier. Basically this guide is about the walkthrough and Mons that you should catch in each cavern. All digimons real evolution will be revealed and you could know about the secrets of what items you should eqquiqged.

These Digimon FAQ Copyright (c)2000 Tony see and reproduction will will not be allowed without my permission. These FAQ can be printed out for private use. I allowed GameFAQS and some Digimon sites to post this FAQ but if you want put my faq on my faq on your site you must ask me sending a e-mail to seedongsheng@hotmail.com. Enjoy the game!!!

> Content of my guide: 1) Introduction 2) Walkthrough 3) Evolution of Digimons 4) Training skills and levels 5) Combinations of digimons 6) How to equip and put back items 7) Catching of digimons 8) Secrets 9) List of useful Items 10) Maps 11) Battle Arena 12) Credits

============

1

|

Introduction

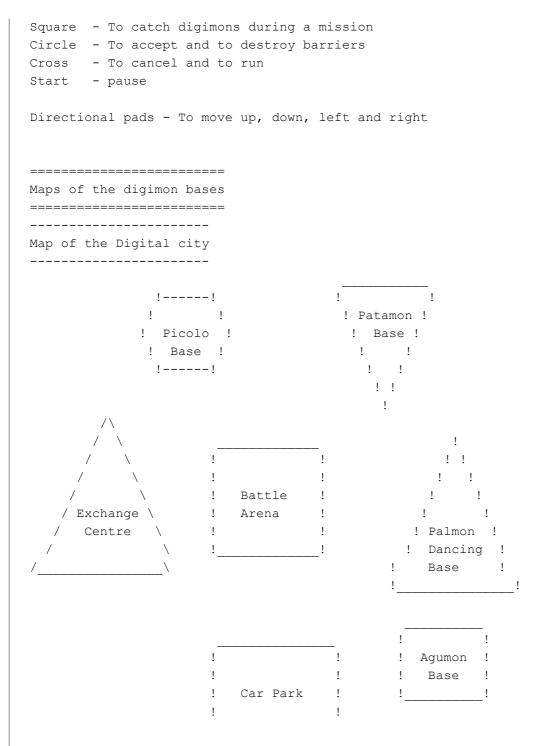
===========

You will be walking arond in a maze with a car vehicle which could recruit digimons called Digibitoru. This game is different from Digimon World 1 because you do not need to look after it. The digimons does not need to go to toilets and when it die, it does not lose life. You will only need to go back to your base so that your digimon will be resurrected. You do not to worried about your Digimons'condition. You will only need to focused on catching digimons during each mission using digiballs just like pokeballs. You are able to fight battle with three digimons.

============

Configuration

Triangle- To select menu



There are only three city that you could choose.

- City A You will get a Picodevimon if you talk to the black flying digimon and the leader of this city. Picodevimon is a virus type digimon and you must catch this type of digimon to combine with it to make it stronger. This is the best place to increase the digimon's strength.
- City G You will get a Patamon if you talk to the cute yellow digimon and the leader of this city. Patamon is a data type digimon and you must catch this type of digimon to combine with it to make it stronger. This is the best place to increase the digimon's speed.
- City E You will get a Agumon if you talk to the small dinosaur digimon and the leader of this city. Agumon is a vaccine type digimon and you must catch this type of digimon to combine with it to make it stronger. This is the best place to increase the digimon's intelligence.

City B - This is the place where you can exchange digimons with the lady.

- City C This is the place where you could exchange points with others. You could fight competitions here but you have to register first with money(\$500 or \$1000). Each competition consists of three rounds. When you win the competition, you will be given items.
- City ${\rm F}$ This is the place where you could watch a plant digimon called Palmon

singing on the stage and you could sometimes find new friends.

City D - This is the place where you could buy car parts and eqquipped them. You could also talk to the lady if you want to come out of the digital city and accomplished missions.

Menu when you press triangle

	Biodata			
	of yourself		arranging	
	and digimons		digimons	
	in your car			
Ι_		_ _		_
	Uses and		Equip	
	Discarding		items and	
	of items		digimons	
Ι_		_ _		_
1				
	Biodata		save	
	of all your		your	
	digimons		file	

Biodata of yourself and digimons in your car: The first option when pressed displayed the status of yourself and the digimons. The second option when pressed displayed the parts in your car. The third option displayed the important functions of your car.

Arranging digimons: Choose which digimon you want to positioned it in the first place, second place or third place.

Uses and discarding of items: The first option when pressed, You could use the items. The second option when pressed, You could discard any items you do not want.

Equip items and digimons: The first option when pressed, there are three more options appearing. The 1st option has no uses. The 2nd option is to put the items back The 3rd option is to equip the items in your car.

The second option when pressed, there are three more options appearing.

The 1st option has no uses. The 2nd option is to equip the digimons. The 3rd option is to discard the digimons.

Biodatas of all your digimons: It displayed the status of your digimons.

Save your file: It takes only two blocks of memory card to save one file. You could also save on the world map.

Walkthrough

===========

You begin a first mission on saving the digimon world from been destroyed by evil digimons. You just need to walk straight and you will fight Gazimon and Gizamon. You could choose to fight this battle or to escape. Walk further and you will see a Leomon. You will enter a battle with Leomon, Toy Agumon and V-Greymon.

|Enemies: |
|Leomon(champion) - Lv11 to Lv20 |
|Toy Agumon(rookie) - Lv7 only |
|V-greymon(champion) - Lv11 to Lv20 |
|

|Your team's digimons: |
Lilmon(Champion) - Lv11 to Lv20 |
Megaseadramon(Super Ultimate) - Lv31|
Triceramon(Ultimate) - Lv21 to Lv30 |

Hint: Use Megaseadramon's Water Splash to attack all three digimons. Use lilmon's healing technique to heal any dieing digimons.

After the first quest, you will have a chance to choose your own team. The team that I choose was Patamon's group. You will only need to look at the map section to know which city to choose. The real evolution of Patamon was Angemon but you will be suprised that it will changed into ninjamon. This is just a wrong evolution because Jp effects the evolution. Further details will be revealed in my section 8, Secrets. After you have choose your city, You can go on to your second quest.

Warning: You could not go into the other two citys because you does not have their membership cards.

The 2nd Quest *******

You will only have a digimon in your group now and you will be able to catch digimons after the 4th quest. The quest is a easy going maze except you have to trained your digimon to Lv6 in order to defeat the boss, Wheelmon.

Digimons you will	find in this quest
Digimon's name	 Level
Piyomon	
Gabumon	
Ganimon	
Toy Agumon	7

Boss: Wheelmon = Lv 5

Hint: Equip yourself with two or more potions. Try attacking the boss with your

attack. When your life was low, quickly heal your digimon.

After winning the battle, go back to your city and talk to your gaurd and the leader. The second location will be revealed and You can go on to your third quest. Before going on, remember to buy lots of healing items that will in fighting because and save when completed a guest

in fighting bosses and save when completed a quest.

You must trained your digimon up to Lv 13 in order to fight the boss or else You must equip four potions and your level must be Lv 7. The boss is very strong in his attacks. If you follow my instructions, you sure win this battle.

Digimons you will	find in this quest
Digimon's name	level
Piyomon	2
Bakumon	2
Tentomon	2

| Toy Agumon | 7 |

Boss: Cockatrimon(champion) = Lv 10

The best place to trained is Level 2 and 3 of this maze because you could fight Bakumon(elephantmon) and Tentomon together. Anyway after every training, you will only need to teleport back and all your digimon's HP will be healed fully.

Hint: When fighting boss, always heal your digimon when your Digimon's Hp is too low.

After winning the battle with the chicky mon, go back to your city and you must talk to your guard and your leader. Upgrade your car but you must first buy the parts.

Some parts worth buying: *****EGL1 for 2500 bits ******L1 for 1000 bits ****"*** for 3000 bits

Get ready for your fourth quest and be prepared.

This maze is much more difficult and it need 100 - 200EP to find the bosses. There are very few traps in this maze except that your digimon have to

fight even stronger opponents. This maze have five levels and that is why I want you to upgrade your car.

Digimons you will	find in this quest
Digimon's name	Level
ogamon	 3
Gazimon	 5
Gizamon	5
True Ogamon	<u> 4</u>

Bosses: Numemon(champion) = Lv 12 Sukamon(champion) = Lv 11 Picodevimon(rookie) = Lv 9

I recommended you not to fight the digimons here because it waste your digimon's HP and you are using only one digimon VS three digimons. Try to escape when get caught in a battle.

Recomended Level: Lv 13

Note: You could change into a champion When you are Lv 11.

* Remember to save the Angemon before exiting.

Steps in winning this bosses: Equip yourself with about five HP items and one MP item. You should buy the HP items which is sold for 900 bits per one. Because this 900 bits HP item heal your digimon's life fully. First defeat that flying black mon because it take away your MP. Secondly, kill the Numemon because it take away 30 HP per hit. Thirdly, kill the Sukamon easily.

After winning the battle, You could now go to your leader and will get the Catching digimon's device. You could catch digimons by going to City D and installed this device in your car. Before catching digimons, you must first buy the digiballs(****CD) for only 250 bits.

Now you have to go and catch digimons. You have at least three digimons to go into battle with the bosses inside. If you talk to the leader and go to the City F, you will enter a scene and talk with a friend. After talking with the friend, go back to your city and talk with the leader again. You will now get one A3 item. If you want to get another A3 item, go the City B and talk to the man walking around. Let me explained the uses of the A3 item. A3 item is use to catch any vaccine, data, virus types of digimon. I thinked you should catch the "Metal Greymon" because it could help you to fight the bosses. The highest level it could attained is Lv 27 and it is really strong. If you follow the instructions,

you should have two A3 items. Remember to equip it first before entering.

Digimons you will	find in this quest				
	I				
Digimon's name	level				
	_				
Kanimon	3				
Patamon	7				
Candmon	4				
' Plantmon	_ 4				
	_				
Gabumon	6				
	_				
Gotsumon	6				
l	_				
Metal Greymon	21				
-					
·	- ' '				

Kentarumon(champion) = Lv 12 Gabumon(rookie) = Lv 8

Some digimons recomended catching if you are Patamon's group: Gabumon Kanimon Plantmon Gotsumon Patamon

I thinked that the best digimon to fight the bosses here easily are Gotsumon (the stonemon) and Plantmon. Now You can not catch the Gabumon because it first evolve into Kentarumon. But after winning the battle, you can catch Gabumon. I thinked that you should have three champions first in order to catch Metal Greymon.If you don't know how to catch digimon, see my section 7 on Catching of Digimons.

You could only find Metal Greymon in the fifth level on the other side before fighting the bosses. You should easily win the battle with the bosses using normal attacks.

After winning the battle, go back to your city and your leader will give you a battle card to participate in the competition. You could go to the City C and ask the girls in the reception center and press yes to participate in the competion for only 500 bits. After winning the competition, you will be rewarded special items that could not be brought in your city.

You could decide to participate in the second competition if you have 1000 bits. But this time, you will fight champions and rookies. I thinked that the Raremon in the third round is hard to beat because its skills make the digimon confused. After winning the competition, you may get another A3 item because I get it too. The sixth maze will appeared.

The Sixth quest's bosses is even harder to beat because they are all champions. If you have Metal Greymon in your team, this battle is easy to fight. The maze is quite easy because it have only six level. If your car have equip the item that I told you. You will easily completed this quest in less than 500 EP. You will be suprised that your digimons stop evolving at level 13 and its experience was 999999999. But do not be worried about it. See my Section 3 on "Evolution of Digimons".

Level
10
10
9 9
9 9
10
 10
 10
10
10
10

Bosses: Kuwagamon(champion) = Lv 15 Octmon(champion) = Lv 16 Gesomon(champion) = Lv 17

Hint: Always put Metal Greymon in your team in the first position

This battle is very easy if you focused on one digimon first. Use the Metal Greymon's Launching Missile skill against the Gesomon(the squid mon). Also use other team members to attack the squid. Use the same battle tactics to fight the Kuwagamon and the Octmon(the octopus mon).

After winning the battle, go back to your city and talk to your leader. Then go to the City D and talk to the guy walking around. He will give you a hint that you must buy or find a special device used for destroying barriers. You also must buy items and equip it.

> Items to buy: xx"///xxxL1 to destroy Yellow Energy Barriers xx"///xxxL2 to destroy Green Energy Barriers xxxxxxx a device to use L1 & L2

After you are prepared for the seventh quest, go to the dungeon.

The maze is a little bit difficult and there are seven levels. There are many traps and try to remember the exact place where you were hit. There are also digimons walking around the corrider. Do not try to run away. Just fight them and then escape. The maximun HP and EP for your car are 1200 and 1000 respectively. Your car's Hp is very abundant here and prevent your car from walking on the glowing floor. It take about 900 EP to reached Level 7.

Digimons you will	find in this quest
Digimon's name	Level
Toy Agumon	9
Peaguinmon	10
Gomamon	9
Piyomon 	9
Ice Agumon	10
Transparent toy Agumon 	10
Tentomon	10
Unimon	12

Bosses: Fire type dinosaur(champion) = Lv 13 Birdramon(champion) = Lv 16 Candmon(rookie) = Lv 10

You will go in the right way if there is a message speaking. You will see lots of digimons walking around in this place and it makes me really frustrating when trying to teleport to another Level of this place.

crying to terepore to another hever or this prace.

Hint: Try to use attacks which could attack three digimons in one time and include

Metal Greymon in your team bacause it is a really a great digimon.

After winning the battle, remember to save. Go to your leader and to him. Although I did not know what he is talking about, I knew that he is telling me to go to the Angemon base and talk to the Angemon. Go back to your base and talk to your leader again. Go to the Angemon base again and talk to him. He will told you the location of the eighth dungeon.

Get ready for the eighth dungeon.

It is probally the most difficult maze I had ever seen. There are a total of eight levels. There are many new digimons that you can find in this dungeon. Try catching them and they might become your worthy digimons that could help you

in the battle against the bosses.

Digimons you will	find in this quest		
Digimon's name	Level		
Kanimon			
 Patamon	 9		
Candmon	9		
 Plantmon	9		
 Drimogemon	17		
 Elecmon	9		

Bosses: Black Birdramon(ultimate) = Lv 21 Greymon(champion) = Lv 15 Toy Agumon(rookie) = Lv 10

When moving to level 8, you will see lots of crabs. It is a hint that you should follow the passageway that there are crab and you find the bosses. At Level 7, You will saw a female speaking to you in a pink colour car. After speaking to her, you follow her up to the eight level. Some ways to fight the bosses: First attack the black bird using Metal Greymon. Use the other champions to attack that bird. Heal the digimon's life if their HP is too low. Keep attacking the bird until it dies. Use the same battle tactics on the Greymon then Toy Agumon. After winning the battle with the bosses, You will fought the female in the pink car. She have three champions in her hand. You does not have a chance to heal your digimons. It is an unfair battle. Girl's team: Wirzamon(champion) = Lv 13 Seadramon(champion) = Lv 15 Cockatrimon(champion) = Lv 16 Hint: Have more high potions in your hand and recover your digimons

Go back to your city and speak to your leader. He will told you that there is new super market and you could buy a lot of things there. Go to the supermarket and talk to your Girlfriend. You will enter the car section and to the woman captain. Buy something to equip in your car and go back to your city and talk to your leader. He told you that the first, second and third dungeon were invaded by monsters.

Move on to your nineth quest and see you in my next update !!!

The maze is surrounded with monsters and this maze is repeated in the same place. Lots of traps awaits you and remember to bring lot of items used to replenishes your hp if your digimons need it. By now, you should use ultimates cos it is stronger than champions. Although there are only seven levels but it will be more challenging when you go to other places to other quests. It is much harder as the bad digimons keep increasing and renew in their levels. This update is much better than the other time because it teaches you to use what items to catch digimons. Here is a list of bad and good digimons.

Digimons you will	find in this quest				
 Digimon's name	Level				
 Gabumon	3				
Gottsumon	3				
Piyomon	3				
Gomamon	3				
Wheelmon	3				
Picodevimon					
Peaguinmon	3				
Candmon	 5				
Plantmon	۱ <u> </u>				
Kunemon	3				
Gazimon	3				
Betamon	4				
 Palmon					
Ice Agumon	 4				
Toy Agumon	4				
Transparent Toy Agumon	 4				
Branchmon	4				
 Unimon	 11				

Tentomon	5
Drimogemon	11
Sherimon	5
Angemon	11
Dark Patamon	5
Numemon	11
Raremon	11
Dragonfly	12

Bosses: Bakemon(Champion) = LV 13 Black Dinosaur(champion) = LV 11 Deltamon(champion) = LV14

When you move to the seventh level, you will see lots of bad digimons blocking your way and this is a hint that you walk the right way. If your digimon's HP is not enough, just run away and follow the passageway. You only need to find the long path.

Hint : If you have a metal greymon in your hand, remember to eqquiped it before fighting the bosses. The Deltamon is good at attacking three persons at a time. First use your digimons to beat threeheaded dinosaur cos it is stronger. After he is beaten, attack bakemon and the black dinosaur. You find that this method is much easier.

After winning the battle, go back to your base and prepared for the next quest. Always upgrade your car when you have money. I thinked that all of you should catch more gabumon and gottsumon if you are in the patamon team cos you need more stonger digimons to win more battles. I don't recomended you to catch evil digimons because there are good and evil. And good always win evil.

There are lots of champions in this quest and they are more powerful than before. This digimons are worth catching. You could catch a peguinmon before you go. There is a tip that peaguinmon changed to Ikkakumon(sealion) when he have a JP of 0. There is no need to catch the champions here because it is hard to catch. The champions here are much stronger than before and When you meet the strongest team, then you will realised it. Do you know which is the strongest team ? It is the greymon team and birdramon team.

D	igimons	you	will	find	in	this	quest
	Digimor	n's i	name		Lev	vel	I
1							1

Tentomon	5
Unimon	11
Angemon	11
Ikkakumon	12
Birdramon	13
Garurumon	12
Hanumon	12
Greymon	13
Striped Unimon	12
Peaguinmon	3
Ice Agumon	4
Toy Agumon	4
Transparent	··
Toy Agumon	4
Mojyamon	13
Mushroomon	5
Numemon	12
Devidramon	13
I	۱۱

Bosses : Devimon(champion) = LV 14 Bakmon(champion) = LV 13 Raremon(champion) = LV 13

When you go in the right way, you will see a car moving towards you. Yeh, this is demon from outer space that attack you. He will chat with you and he always use evil digimons to beat you. Remember the last quest, you also fight him once. But you will realise that the dark emperor in the space always send their people to come and challenge you and to conquered the digital world. This is the second time and there is also a third time. Anyway this aliens never stop. Remember that there is a trap that steal one of your digimons away.

Hint : This is much easier than the last time battle because Devimon could only steal your MP and could not implict any damage on you. But I recommended you to bring more potions as Bakemon are good at using magic attacks. This is the only tip that I can provide. The rest depends on what digimons you use.

Once you win this battle, remember to save and catch more digimons if you needed more helpers in your hand. Remember to go to the battle arenas if you want to test your endurance and ability. Each time you go to the battle arena, you need to pay money first. there are only three rounds continuosly without using items to replenishes your digimon's HP. When you win the competition, you will have extra items and digimon badges. I have ten badges in my hand.

At here, be prepared to eqquiped lots of potions needed to increase your digimon's HP and it is really hard to fight two bosses at a time. First You will experience much stronger digimons here but You must have two ulitmates first before you come in. The bosses'digimons are really strong and they have ultimates. Beware that champions can not win ultimates as they are much stronger and implict stronger damage on champions. More methods of growing ultimates will be revealed in the next updates if I found other evolutions of digimons. At here, you could also catch the shakomon first because you will need it in the DNA reports. If you don't know what is shakomon, it is a cockle

shell.

Digimons you will	find in this quest
Digimon's name	Level
Real Kunemon	3
Gazimon	3
Green Kunemon	2
Otamamon	4
Betamon	4
Shakomon	4
Branchmon	
Vagimon	
Raremon	
Numemon	12
Dark Patamon	5
Scumon	13
Gekomon	11
Red Vagimon	12
Kuwagamon	12

I	robot	I	12	
_		I		
	Blackmon		12	
_		I		

Bosses: A moustahe guy in a blue car Nanomon(champion) = LV 13 Metal Monzaemon = LV 23 Sukamon(champion) = LV 13

> Your girlfriend Garurumon(champion) = LV 12 Vagimon(champion) = LV 12 Gabumon(rookie) = LV 4

When you go up, you might see lot of numemons hindering in your way and you could just escape. By now, you should have at least two ultimates and one champions that I told you how to grow. This champion is the sealion cos it is good to use and it has a higher attacking power. You should always use good digimons against the bad digimons cos they are stronger. The other ultimates is ultimate form of angemon.

Hints : Always remember that The moustahe guy always use evil digimons cos he is one of the companions of the dark emperor. He has a ultimate called metal monzaemon who is quite strong in using pup attacks and using love attacks causing your digimons to lose some of their

skills

temporily for example, attacks that attack three person. Nanomon and Sukamon also uses pup attacks. The metal monzaemon looks like a

bear.

It does not look cute and it is badly thorned and have claws on his hands.

Once you win this battle against the moustahe guy. Another person will come and challenge you and she is your girlfriend. She has two champions and one one rookie in her hand. Her digimons are not very strong and easy to win. Here are some hints. Garurumon are good at ice attacks. Bejimon are good at plant attacks and gabumon are good at fire blast. But they implict very little damage on your ultimates. There are only one advice for all of my daily fans that is you must train your digimons to LV11 and try to joggle back to the digimon you want. Keep catching this digimon and joggle. Each joggle give you an extra two levels.

But after you win this quest, your captain will tell you that the female captain of the supermarket want to see you and tell you to see her. But Before you see her, there is a person standing outside and asking for 1000 bits, if you want to know the locations of the digimons you need to catch or grow. I already given you many hints and this three digimons are shakomon, dragonfly and ikkakumon. Among this digimons, the hardest digimons you want to catch is the sealion because birdramon move two steps at a time. I recommended you to catch a peaguinmon instead and trained him to ikkakamon. I hoped that you had already did it.

D:	igimons	you	must	catch	in	this	quest
	Digimor	n's i	name		Pla	ace	

I	_l l
Dragonfly	The ninth quest
Shakomon	The eleventh quest
 Ikkakumon 	The tenth quest

After you have this three digimons, go and see the professor at the other side and he is checking a red car. If you could not see him, You probaly did fight enough rounds in the battle arena. Speak to him and he will congratulate you for catching the three digimons and he will suck out their DNA and passed to you. He will not take the digimons away. You only need to talk to your leader in your own base and a mechanic will come in. Go back to the supermarket and talk to the professor in the breeding room. Then go to the angemon's base and ask the angemon for more. Go to the left side room and talk to the weregarurumon and press "Yes". He will give you a key item. You must now eqquipped a XXXCD and pass it to the clockmon and get another item. Go out of the angemon's base and go in again. Talk to Clockmon, Weregarurumon and Angemon again. They will mention something important. Talk to the blue hair girl in the supermarket and got the last key item. Go back to your base and talk to your leader. A soldier will come in and talk to you. Three more missions will appeared.

The maze is much easier than the previous quest and the digmons here is much taming than the other time. It contains lot of digimons that you have seen many times. There are also new digimons here but you better watch out cos they are stronger than before. Anyway, do you have a candle? The candle can tranformed into tankmon and you did not catch it in the 15th quest. This is another hint for you. It is quite incredible that growing is much easier than catching. Do you know that when you fight champions, The experience is higher than ever and sometimes you could earn more than 200 EXP and more money also. Than also the new items sold will also be more expensive.

Digimons you will	find in this quest
Digimon's name	Level
Plantmon	3
Candmon	3/5
Palmon	4
Elecmon	·۱ 5
Drimogemon	'' 11
Cockatrimon	'' 13/12
	/
Red Cockatrimon	ا۱ ۱
I NEU COCKALITINON	

I	l
Pointmon	12
 Ninjamon	 13
Kentarumon	12
Dark Dragonfly	12
Wirzamon	13
Drimogemon	' 11

Bosses: Clockmon(champion) = LV 13 Tankmon(champion) = LV 13 Drimogemon(champion) = LV 12

I have nothing to said for this maze accept for the eqquipment of items. Remember to bring more potions for use when in need and eqquiped more digimons to bring for battle. There are also some hints that you could need. The clockmon is good at putting your first time player to be the last player to attack. The tankmon is good at shooting the missile and the Drillmon is good at drilling attacks. They are easy to defeat if you have a ultimate. After you finished this round, go back to your base and be prepared.

This quest is quite same as the digimons here is quite same to the tenth quest. Did you remember the birdramon team and the greymon team ? At here, you could see many new digmons such as the leomon team and the Eskimo team.

Digimons you will	find in this quest
Digimon's name	Level
Tentomon	5
Unimon	11/12
Ikkakumon	12
Birdramon	13
Garurumon	12
Hanumon	12
Greymon	13
Mojyamon	13
Yukidarumon	13

Tortamon	14
Rukamon	
Í	l
V-Greymon	13
	l
Leomon	13

Bosses: Garudamon(ultimate) = LV 21 Dragonfly(champion) = LV 13 Airdramon(champion) = LV 14

This is a fierce battle against the bad people. You could easily win this battle if you know your enemies well. Remember that if you have two ultimates, you must arranged it first before fighting the boss and this are very important. Garudamon is good at counter attack and spliting fire that attacks three people at one time. Dragonfly is not very strong and Airdramon are good at air attacks. Champions tend to have a HP of 200 to 300. Ultimates tend to have a HP of 400 to 500. After this battle, go back to your base and be prepared for the next round.

* * * * * * * * * * * * * *

The 14th Quest

The maze is much harder before than because the levels keep increasing and larger. There are also more bad digimons and they become more stronger and difficult to fight. There are also more traps. Remember to buy a important item in the supermarket and this item is quite expensive. This item could be used to detect the traps but it could not detect all of the traps and you must be beware of it. Sometimes you must also buy items that increase your car's HP and EP. This are the tips that I could provide you and It is really important to bring more potions for your digimons.

Digimons you will	find in this quest
Digimon's name	Level
Vajimon	11
Branchmon	11
Raremon	11
Numemon	12
Dark Patamon	5
Scumon	13
Gesomon	11
Red Vagimon	12
Robot	12
Kuwagamon	12

Blackmon	12
Mushroomon	5
Devidramon	13
Flymon	13
White Scumon	12
Ogamon	13
Devimon	13
Nanimon	11
Ice Ogamon	14
Ice Devimon	13
Bakemon	13
Meramon	13
Tankmon	13
Clockmon	13
۱۱	I

Bosses: Skullgreymon(ultimate) = LV 21 Devidramon(champion) = LV 13 Tyranomon(champion) = LV 13

When you arrived at the spot, you will see the alienship and this alien will approached you and beat you. His digimons are very strong and bad. He has a ultimate in his hand. I will give you some hints on how to defeat him. Skullgreymon is good at bomb attacks same as the metal greymon and they are equally equivalent. Devidramon are good at slashing attacks and Tyranomon are good at spitting fire at three people. They are pretty strong and good at attacking.

After you win this battle, Talk to the blue hair girl and you have two choices that is you could either catch the tankmon in this quest or you grow it. If you want to grow a tankmon, you could catch a candle and evolve it. When you have a tankmon, go back to the supermarket and ask the blue hair girl. You will get a EXP.breaker. Go back to your base and walk to the left room to speak to the spectacled girl and then talk to the woman in the palmon dancing room.

Another quest will appeared.

It is impossible and you will fight boss again and again. This really made me frustrating and desperate to complete this game. This is the time where you should made a choice whether to quit playing this game or to continue. Here is a checklist of all the digimons that you will see here.

Digimons you will	find in this quest
Digimon's name	Level
Dragonfly	12
Palmon	5
Ninjamon	13
Kentarumon	12
Dark Dragonfly	12
Cockatrimon	13
Red Cockatrimon	12
Wirzamon	13
Kentarumon	13
Drimogemon	13
Monochromon	13
Tyranomon	13
Dark Shellmon	13
Coelamon	13
 Brown Yukidarimon	13
I	l

Take the left path in the 10F and met Mei mei, the pink shirt girl. She is one of the bosses and she has a ultimate. She come and challenge you because she want to test you. If you beat her, She will go away and you could continue your journey. Mei mei has the following digimons below.

> Bosses: Raremon(champion) = LV 11 Monzaemon(ultimate) = LV 21 Ninjamon(champion) = LV 13

She will chat with you after you defeat her and you will see Mei mei's sister, Mei kai. She will also test you to see you if you are strong enough to defeat the final boss of this dungeon. Mei kai have the folowing digimons below.

Bosses: Digitamamon(ultimate) = LV 21 Chicken King(ultimate) = LV 21 Tankmon(champion) = LV 13

After this battle, go forward and teleport to other level. This is last

level. This time it is the alien car again. This aliens never stop to conquer this places. But there is only one person who could defeat them and that is you. So don't give up till the last minute.

> Bosses: Mamemon(ultimate) = LV 21 Metal Mamemon(ultimate) = LV 21 Robot(champion) = LV 12

Here are some hints. Mamemon are good at punch attacks. Metal Mamemon are good at fire ball attacks and the robot are good at using missiles. So you better use ultimates to beat them. After this battle, Talk to the spectacled girl at your base and then go into the right hand side room and talk to the two girls. They will give you the permission to go to battle arena. Then go into the dancing room and talk to the woman again. A teleport base will appeared but there is no key to activate it. So you have to investigate it. At the same time, there is another mission waiting for you. Walk an easiest maze of your life.

When you go in, you will realise that there are only one level. This alien is quite strong because they were well trained. Each of them have a HP of 400.

Bosses: Metal Mamemon(ultimate) = LV 21 Meramon(champion) = LV 13 Kentarumon(champion) = LV 13

After you defeated his digimons, go back to your base and remember to save. You could now go to the teleport base. Then go back to your base and the captain will speak to about the fat person in the teleport base. Another quest will appeared. You need not worried about catching digimons because in the second world map, You could buy lots of A3 items.

At here, you will see lot of ultimates and champions here, making you more frustrating because they never stop following you and they just keep increasing and more powerful. But some of them don't follows you and run away from you. Let me give you some advices. Do not forget to earn more money cos money is important in upgrading your car and buying items. There is only one way to earn that is you either sell your items or fight digimons to earn money.

Digimons you will	find in this quest
 Digimon's name	Level
 Transparent Toy Agumon	5
 Angemon	11

Dark Patamon	5
Numemon	12
I Raremon	11
Dragonfly	12
Palmon	5
Birdramon	12/13
Mojyamon	12
Pointmon	12
Cockatrimon	12
Scumon	13
Gekomon	11
Vagimon	12
Garurumon	12
Ikkakumon	12
Greymon	13
Hanumon	12
Striped Unimon	13
I Meramon	13
I Tankmon	13
Clockmon	13
Kentarumon	13
Tyranomon	13
Monochromon	13
Shellmon	13
Bakemon	13
I Deltamon	13
Cyclomon	13
Long hat Bakemon	13
Airdramon	14
 Rukamon	13

 Angemon	l l 13
Picklemon	21
Cactusmon	13
Silver Gottsumon	13
Gesomon	14
Vademon	21
Octmon	14

Bosses: Etemon(ultimate) = LV 21 Treemon(ultimate) = LV 21 Ogremon(champion) = LV 13

It is the moustahe guy in a blue car again. This time, He brings more stronger digimon. Each of his digimons is very powerful and special skills. Here is some hints. Etemon can use singing Karoake to stop your digimons from using skills that attack three people. Treemon uses cherry blosom to let your digimons having a status of love. Etemon sometimes uses pup attack. Ogremon are good at using bursting punch and pup attacks also. If you use ultimates, You will have a better chance of winning.

After the battle, you could now go back to your base and let your digimons rest. You will automatically talk to the soldier and arrived in the supermarket. Talk to everyone in the supermarket. Go back to your base again and you will see your leader talking with the leader. You will then speak with them about the next mission. Get ready for the next battle.

* * * * * * * * * * * * *

The 18th Quest

At here, you may think it is the last battle before going to the second world map. But I don't think so. Because when you go to the second world map, there will be eight more mission waiting for you. I thinked that I should so much things. At here, you will beat three bosses. The three bosses are really powerful. Here is a list of digimons that you will find here.

Digimons you will	find in this quest	
Digimon's name	Level	
 Numemon	12	
 Black Patamon	 5	
 Raremon	11	
1		

Mushroomon	5	
Numemon		
Devidramon	13	
Ikkakumon	 12	
Birdramon		
Garurumon	13	
Mojyamon	12	
Cockatrimon	13/12	
Red Cockatrimon		
Pointmon	12	
Hanumon	12	
Greymon	13	
Striped Unimon	13	
Ninjamon		
Kentarumon	 12	
Dark Dragonfly	 12	
	 14	
 Pink Shellmon	 13	
 Firemon	l 13	
Andromon		
Garurumon	 13/14	
Bakemon		
Deltamon	 13	
Cyclomon	 13	
 Long hat Bakemon	 13	
 Picklemon		
 Cactusmon	 13	
 Silver Gottsumon	 13	
 Dragonfly	 12	
 Palmon	 5	
۱	I	

Tailmon	12
 Yukidarumon	13
Tortamon	14
Rukamon	13
Gabumon	5
 Dark Birdramon	13
l	

When you arrived at the 12th level, the moustahe guy is already waitng for you and he is still in the blue car. He is pretty strong and have two ultimates in his hand. So you better watch out. Here is some hints. Atlurkabuterimon is good at counter attacks and claws attacks. Pinochio is quite strong because he has a HP of 400. Vagimon has nothing special.

> Bosses: Atlurkabuterimon(ultimate) = LV 21 Toymon(ultimate) = LV 21 Vagimon(champion) = LV 11

He will then tell you that the evil Queen is waiting for you at another level and to told you to be beware of her because her digimons are very strong. She have a mega ultimate, a ultimate and a champion. Deltamon are good at using his three heads to attack three persons at a time. Ex-Tyranomon are good at love attacks and Skull Mammon are good at using horn attacks that attack three persons at the same time. Now I should tell all of you that Mega Ultimates have a special skill that attacks three persons.

> Bosses: Ex-Tyranomon(ultimate) = LV 21 Skull Mammon(Mega Ultimate) = LV 31 Deltamon(champion) = LV 13

After defeating her, go to the next level and fight the last boss. You will see a black alien car and this alien are send from the outerspace to beat you. This alien are not stronger than the evil queen.

> Bosses: Cyclomon(champion) = LV 13 Vademon(ultimate) = LV 21 Tuskmon(champion) = LV 13

After you win this battle, go back to your base and talk to the captain and the fat man. They will told to look for a agumon and told you that he have the key. Look for agumon in the angemon's base after talking to most of the people in the base and dancing room. Speak to Leomon in the Batle arena. Then speak to agumon again in the exchange digimons' shop. Agumon will tell you that if you want to see him, go to the starting Street. He will then give you a key item. You can now go to the teleport Base and speak to the fat man. You will now see a scenario of going to the second world map.

Second World Map

At the second world map, I am not going to give you the list of digimons cos it is too troublesome. Only if there are new digimons then I will

update. There are altogether ninth quests in this second world map.

- The first quest you will see a Black tyranomon who guarded the starting street. He will stop you from going in. Then he will challenge you in the first dungeon. There are only two levels.
- Bosses: Black tyranomon This digimon have a HP of 500 and is quite powerful in attacks.
- The second quest Black Tyranomon will send you on a mission to the dark dungeon. When you go in, the lights are off. You will walking in the dark but did you realise that the music is weird. This dungeon have eleven levels.
- New digimons seen: Kabuterimon(champion) = Lv 15 Giromon(ultimate) = Lv 23 Were Garurumon(ultimate) = Lv 22 Metal Greymon(ultimate) = Lv 21
- Bosses: Dark Alien King Ikkakumon(champion) = Lv 13 Zudamon(ultimate) = Lv 21 Tortamon(champion) = Lv 14
- Some tips: Zudamon can use his hammer to hit three persons at the same time. Tortamon is throwing his spikes on all three perons. Sea lion have a higher attack ranking.
- The Third quest This is another mission assigned by the Black Tyranomon. But this time, the lights are on. There are also new digimons seen in this dungeon. This dungeon is not easy and there are total of 13 levels.

```
New digimons seen: Pumpmon(ultimate) = Lv 22
Starmon(champion) = Lv 15
Mamemon(ultimate) = Lv 21
Chicken King(ultimate) = Lv 21
Digitamamon(ultimate) = Lv 21
```

- Bosses: Alien King Meramon(champion) = Lv 13 Skull Meramon(ultimate) = Lv 21 Firemon(rookie) = Lv 7
- Some tips: Skull meramon has a HP of 500 and his fire attacks can beat persons at a time. Meramon and firemon are more easy to be beaten. So you better bring more potions cos skull meramon cause a lot of damage.
- The fourth quest There are lots of barriers stopping you from going up and you should bring XXXXXL4 Items used for breaking pink barriers. Also bring more potions.

```
New digimons seen: Atlurkabuterimon(ultimate) = Lv 21
X-veemon(ultimate) = Lv 21
Megadramon(ultimate) = Lv 22
Skull Gryemon(ultimate) = Lv 22
Megabirdramon(ultimate) = Lv 22
Monzaemon(ultimate) = Lv 22
```

```
Rubbishbin(ultimate) = Lv 22
                   Etemon(ultimate) = Lv 21
Bosses: Pumpmon(ultimate) = Lv 21
        Pointmon(champion) = Lv 13
        Treemon(ultimate) = Lv 21
Some tips: Catch more ultimates at here such as X-veemon, Alturkabuterimon
           and Megabirdramon. Use them against the bosses as you could buy
           A3 items in the starting street.
The fifth quest - There are also many traps here. Just remember to go back
                  to the first world map and upgrade your car to a higher
                  version because the mechanic at your base is the best.
                  There are no new digimons here.
Bosses: Alien King
        Bakemon(champion) = Lv 13
        Phantomon(ultimate) = Lv 22
        Devidramon(champion) = Lv 13
Some tips: After you defeat the alien king, go back to the first world map
           and talk to the woman professor for a key item in the
supermarket.
           Then go back to the dark dungeon and you will realise that this
           time the light are on. Find Jijimon in the dark dungeon in the
           last level near the place where you once fight a boss. Talk to
           Jijimon in the Piyomon house two times and he will give you a
           key item. Suddenly there is a earthquake when you try to leave
           starting street. Three other quests will appeared.
The sixth quest - There are many violet and red walls here. Just remember
                  to bring more barriers breaker. At here, you may also
                  try to catch some ultimates at here. But I recomended
                  you to focus on fighting the boss here because they are
                  really very strong.
New digimons seen: Dark Megadramon(ultimate) = Lv 22
                   MegaKuwagamon(ultimate) = Lv 24
                   Metal tyranomon(ultimate) = Lv 24
                   Nanomon(ultimate) = Lv 24
Bosses: Silver Wargreymon(mega ultimate) = Lv 31
        Triceramon(ultimate) = Lv 21
        Anomalocarimon(ultimate) = Lv 22
Some tips: You will see a silver wargreymon walking towards you at the last
           level. You will have a strong fight with him and his buddies.
           This is not the real wargreymon and he is just the modified
           version of wargreymon. He has a HP of 600. He also knows how
           to fire missiles just like metal greymon.
The seventh quest - There are many violet ebarriers and violet walls. So
                    more of your items to break all these barriers. At
                    here, you will also see a lot of new digimons here.
New digimons seen: Seadramon(champion) = Lv 14
                   Cactusmon(champion) = Lv 13
                   Mamemon(ultimate) = Lv 22
                   Gold gottsumon(ultimate) = Lv 22
```

```
Ice meramon(ultimate) = Lv 22
Lilymon(ultimate) = Lv 23
Evil flower(ultimate) = Lv 23
Pink Monochromon(ultimate) = Lv 24
Megaseadrmon(ultimate) = Lv 23
Square robot(ultimate) = Lv 23
```

- Bosses: Silver Metal Seadramon(mega ulitmate) = Lv 31 Megadramon(ultimate) = Lv 21 Dark Megadrmon(ultimate) = Lv 21
- Some tips: This fade metal seadramon is not real one and is not as powerful as the real one. The dark emperor has send many monsters to come to confront you but if you try, you might defeat their evil army. His HP is quite high also and this metal seadramon have a HP of 600. His buddies is also quite strong.
- The eight quest This is the second last mission in the second world map. So try to buck up and complete this game. There are many bad digimons here and good digimons here also.

New digimons seen: Zudamon(ultimate) = Lv 24 Whamon(ultimate) = Lv 24

You will met Mei kai at the eight floor and she is in a violet car. She is quite strong because she have two ultimates and one champion. She come and test you if you are good enough to defeat the king.

Bosses: oukuwamon(ultimate) = Lv 23 Digitamamon(ultimate) = Lv 23 Ninjamon(champion) = Lv 13

After you defeat her, Keep on going and you will see Mei mei in the later part of the eight floor. She is also quite strong because she have one ultimates only and two champion. She is send by the leader to spotcheck this dungeon and come to test you also.

Bosses: Monzaemon(ultimate) = Lv 22 Cockatrimon(champion) = Lv 13 Starmon(champion) = Lv 15

After you defeat her, you will met another male friend in a blue magnetic car and he have three ultimates. This ultimates you have seen many times and they are also quite strong and difficult to defeat if you don't have mega-ultimates.

Bosses: Angewoman(ultimate) = Lv 24 Megangemon(ultimate) = Lv 25 Megabirdramon(ultimate) = Lv 22

After you defeat him, you will met another female friend in a brown magnetic car. She has three ultimates also and each of them is quite strong. Picklemon is good at singing songs.

```
Bosses: Picklemon(ultimate) = Lv 21
Lilymon(ulitmate) = Lv 23
Evil flower(ultimate) = Lv 23
```

After you defeat him, you will met another malay male friend in a black

magnetic car. He has three ultimates also and you might felt that they keep coming to fight with you and this is quite stressful.

```
Bosses: Phantomon(ultimate) = Lv 23
Myotismon(ultimate) = Lv 25
Vademon(ultimate) = Lv 21
```

After you defeat him, move on and fight. You will see a Gekomon moving towards you and they have a ultimate accompanying them. Their boss is quite strong and have a maximum HP of 600. His frogs are all good at singing songs.

```
Bosses: Gekomon(champion) = Lv 11
Tsunomon(ultimate) = Lv 21
Gekomon(champion) = Lv 11
```

There are countless traps in the fifthteen floor and this is the last floor. Walk upwards to see the last boss , Piemon. And he is very strong and have a HP of 700. Piemon is good at flying swords which attacks three persons at a time. Giromon is good at throwing smag bomb which attack three persons at the smae time also. Luckily Andromon is not strong enough, he only knows slashing punch.

```
Bosses: Piemon(Mega-ultimate) = Lv 32
Giromon(ultimate) = Lv 21
Andromon(ultimate) = Lv 21
```

After you defeat them, go back to your base and talk to Jijmon automatically. Another Quest will come out and be prepares for another fierce battle.

The ninth quest - This is the last quest fought in the second world map. At here, you must prepared lots of ****EX items which helped to replenishes 500 HP of the car. You also need to have lot of mega-ultimates because the bosses in there are very strong.

New digimons seen: Marinedevimon(ultimate) = Lv 25 Dagomon(ultimate) = Lv 25 Dark Megaseadramon(ultimate) = Lv 25 Metal Seadramon(mega-ultimate) = Lv 31 Pukamon(mega-ultimate) = Lv 31 Myotismon(ultimate) = Lv 25 Treemon(ultimate) = Lv 22 Tonosamagekomon(ultimate) = Lv 22 Evil Giromon(ultimate) = Lv 22 Grey Leomon(ultimate) = Lv 24 Angewoman(ultimate) = Lv 24

- Bosses: Myotismon(ultimate) = Lv 25 Venon Myotismon(mega-ultimate) = Lv 32 Pumpmon(ultimate) = Lv 21
- Some tips: Venon Myotismon is very strong at his defence. Only two digimons can defeat him and you should know it better than me. These two digimons are war garurumon or wargreymon. But if you have angels, they are also afraid of holy. Each of them have more than HP of 400. Myotismon are good at flying bombs and Venon Myotismon are really good at flying bats bombs. Their skills can attack three persons at the same time. After you defeat them, this is not the

end. Continue walking and you will find that the items I told you you to bring are useful and you will find it needy.

Bosses: Red Machinedramon(Mega-ultimate) = Lv 32

Some tips: This is just like the old machinedramon which try to conquer Digital World in the Digimon World. But this time this is the improved version and this machinegreymon is much stronger than before. Do you know how much HP he have ? He have maximum HP of 723 and he is really good. After you have defeated him, go back to the piyomon's base and speak to the Jijimon. Now teleport back to the first world map and speak to your leader. Go and speak to the mechanic and he will upgrade your car to version 3.

Are you surprised that we are again back to the first world map and your leader told you that some places are attacked by evil digimons and he want you to stop this bad people send by the dark emperor. There are altogether three quests more at here for you to completed.

The first quest - The dungeon had been conquered by the alien king. This time is the last time you will see him because if they failed in defeating you, they will go back and will never come to attack. There are no more new digimons here.

You will see the alien king and this time you will beat him three times.

The first time at the seventh level Bosses: Ice Ogremon(champion) = Lv 14 Zudamon(ultimate) = Lv 24 Ice Gottsumon(champion) = Lv 21

The second time at the eleventh level Bosses: Skull Meramon(ultimate) = Lv 25 Birdramon(champion) = Lv 13 Ice Meramon(champion) = Lv 14

The third time at the fifteen level Bosses: Cactusmon(champion) = Lv 13 Atlurkabuterimon(ultimate) = Lv 24 Branchmon(champion) = Lv 13

Continue upstairs and you will met the moustahe guy again in the blue car at the last floor. He have three ultimates and all his digimons you have already fight before.

Bosses: Moisquito(mega-ultimate) = Lv 32 Ex-Tyranomon(ultimate) = Lv 21 Rubbish bin(ultimate) = Lv 24

After you defeated him, go back to your base and rest for a while. Remember to save and continue on to the second dungeon.

The second quest - At here, you will also met the alien two times and you will met the moustahe guy again at the last floor. There are no more new digimons here.

```
The alien king at the seventh floor
Bosses: Silver Machinegreymon(mega-ultimate) = Lv 32
Piemon(mega-ultimate) = Lv 32
Digitamamon(ultimate) = Lv 21
```

```
The alien king at the 12th floor
Bosses: Boltmon(mega-ultimate) = Lv 31
Silver Tyranomon(ultimate) = Lv 21
Robot(champion) = Lv 14
```

```
The moustahe guy in the last floor
Bosses: Dark Monzaemon(ultimate) = Lv 23
Etemon(ultimate) = Lv 23
Rubbish bin(ultimate) = Lv 23
```

Some tips: Dark Monzaemon is good at making purple love which prevents all digimons at battle from using skills which attack three digimons at the same time. After you defeat them, go back to your base and talk to captain and then to a policeman automatically. After they go away, go to the Battle arena and talk to the policeman. Then go to the Palmon dancing place and talk to the policeman again. Another guy will talk to you. Then you will go to the supermarket automatically. You will talk to an robot and a purple hair girl. Then after talking, the robot and the purple hair girl will dissappeared. Then go back to your base and talk to your leader. A new dungeon will appeared.

The third quest - The is the quest that you have to completed before going to the space.

New digimons seen: Boltmon(mega-ultimate) = Lv 32

You will see the evil queen and due to DNA transformation, she turned into the red machinegreymon. She is very powerful and have a maximum HP of 800. If you try to decrease her strength, she will send out his mushrooms to increase back his strength. She has two skills, slashing fist and yellow blast power.

Bosses: Red machinedramon(mega-ultimate) = Lv 32

A new base will appeared at top right corner of the map. Go to the space shuttle and you will watch a scenario of going to space. You are now in space and this is the last two battles before you watch the ending.

The last second quest - This dungeon is quite high and have a total of 24 levels altogether. Climb up to the top of the dungeon and the maze is quite easy. There are no more new digimons.

Bosses: White flying king HP: 900 Status: unknown level: unknown Skills: super kick super power blast

kill a digimon at the first time if you forget to store your MP. It could take away 483 HP at one time. After you defeat him, go back to your base and let your digimons rest. Go to the space shuttle if you want to complete the last quest. The last quest - This is the last battle fought and you must be prepared because the last boss is very difficult to defeat. There are a total of 20 levels. Some new digimons: White Dragon(mega-ultimate) = Lv 32 Wargreymon(mega-ultimate) = Lv 32 Holydramon(mega-ultimate) = Lv 32 Phoenixmon(mega-ultimate) = Lv 32 Heraklekabuterimon(mega-ultimate) = Lv 32 Bosses: Nova King(The last boss) HP: 506 status: unknown Level: unknown Skills: Power Blast After you defeat him, He will changed into a nova king with two big hands. This time he is more powerful and he has two more big hands. Here is his Biodata. Bosses: Nova King(The last boss) HP: 712 Status: unknown Level: unknown Skills: Power blue blast Power Bomb shot Left hand HP: 300 Status: unknown Level: unknown Skills: Gamma Rays Right hand HP: 300 Status: unknown Level: unknown Skills: Silver Blue Gamma Rays Blast After you defeated him, see a scenario and and travel to GAIA. Yeh, this is the ending and now you had watch it. Everything had returned to its normal look. When you go out, there is a new quest. This quest is just an extra quest. There are 99 levels in this new dungeon. So if you want to try this dungeon, you better don't try. Because there are many monsters in it and I took about four hours to climb up to the 99th level and there are 6 chests and this items is very good to use.

Digimons stops growing when it is level 13. Its experience changes to 999999999. The only way is to combine two digimons together and the JP will increase by one. Here is a chart of my Patamon.

Patamon + Gabumon = Patamon

Combination	No. of JP	Level	Digmons evolved
1st time	1	 15	Ninjamon
 2nd time	2	 17	Ninjamon
 3rd time	3	 19	 Starmon
 4th time	4	 21	Mamemon
 5th time	5	 23	Mamemon
 6th time	6	 25	 Triceramon
 7th time	7	 27	 Triceramon
 8th time	8	 29	 Angewoman
 9th time	9	 31	 Metal Angewomon
	l		

The true evolution of Patamon was Angemon. Only you have 8 JP, then you will see the real evolution of Patamon. First You have to find a companion that can help you changed back to the same digimon. Here are some real evolution of some digimons that I have catched.

> Patamon = Angemon = Angewoman = Metal Angewomon Gabumon = Garurumon = Weregarurumon = Metal Garurumon Kanimon = Seadramon = Megaseadramon = Metal Seadramon

Plantmon = Starmon = Picklemon = Metal Cheetamon

Candmon = Clockmon = Dark Meramon = Boltmon

More evolution of digimons will be revealed in my next update. Wait for more.

Every time you combine, You will get extra skills and this skill come from the digimon which you want to combine with. Skills can also be gained when the digimons' level is increased. When you evolved into a champion, skills will be gained. When you evolved into a ultimate, skills will also be gained. When u evolve into a Mega Ultimate, you will gain the best skills which could attack three digimons at a time.

Combining digimons is very easy and you only need to go to your city. Then go to your lab and talk to the male Professor. The first choice is to evolve your digimon and the second choice is to combine your digimon. Just choose the digimon that you want to increase its' JP first and then choose the second digimon you want to combine with. Then select "Yes".

Sometimes You might felt surprised that the items that you buy are not in your car, you must equip items first. To do that, you must be in the city then go to the menu and then go to the middle right menu, press the second option and again the second option then choose the item and press it.

Sometimes your items space are used up and you thought that discarding the items is the only way to have more spaces to put in the items. There is an another way and it is to put back the items. To do that , you must be in

the city then go to the menu and then go to the middle right menu, press the second option and to the third option then choose the item and press it.

To get a digimon, shoot the digimon with the item(xxxCD) by pressing square and then choose the item you want to shoot and press circle. You

could shoot the digimon three times if you like. When you shoot it once, there will be a small heart on his head. When you shoot it the second time, there will be a middle heart on his head. When you shoot it the third time, there will be a big heart on his head. Make yourself as far as possible from it and make sure its' head is facing you. (If there are two entrances, switch to another entrance if it is very close to you.) ****** Secrets ****** At the exchange digicenter, you could exchange digimons with the lady. 1) Ganimon(crab) to wizarmon(champion) 2) Numemon(green) to Megadramon(ultimate) 3) Garurumon (blue wolf) to (mega ultimate) You can get many items when fighting in the battle arena in City C. I once get an item which could increase my digimon's JP by one when I participate in a competition worth 1500 bits. ***** List of useful Items ***** Note: I put "x" for each japanese letter and put alphabets as shown in the game. I also put numbers in the description of the items. The more expensive the items, the better the item is and you should buy it if you need it. Recovery Items: Below is all the items that I thinked is really useful during battle and you really buy it if you have the money. Here is a brief description of the items that can be to replenishes your digimon's HP and to revive the digimon if he has no more HP left. Price Item | What it is (Bits) used for HPx"xxxL1 | Cures 40 HP to | 200 | one digimon HPx"xxxL2 | Cures 80 HP to | 400 | one digimon HPx"xxxL3 800 | Cures 160 HP to | | one digimon 1 MPx"xxxL1 300 | Cures 40 MP to | | one digimon MPx"xxxL2 600 | Cures 80 MP to |

		one digimon
MPx"xxxL3	1200	Cures 160 MP to one digimon
HPx"xxx"L1	500	Cures 40 HP to all digimons
	1000	 Cures 80 HP to all digimons
HPx"xxx"L3	2000	_ Cures 160 HP to all digimons
MPx"xxx"L1	800	 Cures 40 MP to all digimons
 MPx"xxx"L2 	1600	 Cures 80 MP to all digimons
 MPx"xxx"L3 	2400	
DT-HPxxx"	300	Revive the HP of DT types digimo
DT-MPxxx" 	300	Cures the full MP of DT types
DTxx"xxxx" 	900	Cures the HP of Cures the HP of during battle and revive the digimon when in car.For DT type
VR-HPxxx"	300	Revive the HP of VR types digimo
VR-MPxxx" 	300	Cures the full MP of VR types
VRxx"xxxx" 	900	Cures the HP of the digimon ful during battle and revive the digimon when in car.For VR type
VC-HPxxx" 	300	Revive the HP of VC types digimo
VC-MPxxx" 	300	Cures the full MP of VC types
VCxx"xxxx" 	900	Cures the HP of the digimon fu during battle and revive the digimon when in

		car.For	VC	types
1				1

Items use for catching digimons:

Below is a list of items used for catching digimons and these items could brought in the supermarket, digital city and in the starting street. So if you want to buy some good items, you better go to the starting street and the A3 items because it could catch all kinds of digimons.

If you want to catch a rookie, you only need a small heart. If you want to catch a champion, you only need a medium heart. If you want to catch a ultimate, you need a big heart. As for catching a mega-ultimate, you also need a big heart also.

DT: Data VC: Vaccine VR: Virus

Item	Price	What it is
	(Bits)	used for
x"-xxxxx	100	Catch DT types
		Range E
l	l	
x"-xCD	250	Catch DT types
		Range D
I	l	
x"-xDVD	700	Catch DT types
		Range C
x"xx"xx"xxx	1600	Catch DT types
		Range B
 XXXX	3400	Catch DT types
		Range A
xxx"xxx"xx	100	Catch VR types
		Range E
	250	Catch VR types
		Range D
4WDxx"xx	700	Catch VR types
		Range C
xxxx"xx"xx	1600	Catch VR types
		Range B
xxxx"xx"xx	3400	Catch VR types
		Range A
	100	Catch VC types
		Range E
xxxx"xxCD	250	Catch VC types
		Range D
	·	· ' '

 x"x"xxxxx 16 	Range B
 x"x"xxxxx 16 	Range B
1	I
 x"xx"xxxx 34 	00 Catch VC types Range A
 xxxxxxxx"x 5 	00 Catch all types Range E
xxxxx-x" 10	00 Catch all types Range D
xxxxx"-xx" 20	00 Catch all types Range C
xxxxxxxx 40	00 Catch all types Range B
xxxxxxx 80 	00 Catch all types Range A

Items for the car:

Item	Price	What it is
	(Bits)	used for
۱	l	_
xxxxx	500 	Cures 100 HP
XXXXXEX	1000 	Cures 500 HP
x"xxx-xxL1	100 	Cures 100 EP
x"xxx-xxL2	500 	Cures 200 EP
x"xxx-xxL3	1000 	Cures 500 EP

When you walk in the dungeons, there are several types of traps and this traps could destroy the items eqquiped in your car, make your car beserk, lose your EP, lose some amount of car HP and lose your digimons. So you must buy items which could prevent all these things. Here are a list of items is useful in breaking this traps. The traps can be anywhere so you must discover the traps yourself and upgrade your car randomly. There are five types of traps.

- Bomb Traps: These traps could be found on the ground or in the chests. If it is on the ground and you discover it and you have eqquipped a picker in your car, immediately press the circle button and throw the bomb away. But if it is in the chests, you have no methods of disabled it.
- E.barriers: Some of these barriers does not to be discovered but some of them could not be seen and if you touches this barrier, you will be electrocuated. You will lose some HP. You only

need to buy the breaker which costs 3000 bits in the car shop. There are five types of E.barriers, Yellow, Green, Blue, Violet, Red.

Item	Price	What it is
	(Bits)	used for
l	l	[
xx"xxxxxL1	300	Destroy yellow
	I	E.barriers
xx"xxxxxL2	600	Destroy Green
	I	E.barriers
xx"xxxxxL3	900	Destroy Blue
	I	E.barriers
l	l	
xx"xxxxxL4	1200	Destroy Violet
	I	E.barriers
l	l	
xx"xxxxxL5	1500	Destroy red
	I	E.barriers
	I	

Walls: These are not really traps and only blocks your way and make you waste your EP. They are also divided into five types and these colours are yellow, green, blue, violet, red. you only need the breaker to use the items below.

Item	Price	What it is
I	(Bits)	used for
x"xxxxxL1	300	Destroy yellow
	l	wall
l	l	
x"xxxxxxL2	600	Destroy green
		wall
	l	
x"xxxxxxL3	900	Destroy blue
		wall
	l	
x"xxxxxL4	1200	Destroy violet
		wall
	l	
x"xxxxxxL5	1500	Destroy red
		wall
		I

Bugs: This traps comes from the roof top, this traps surprise you like the E. Barriers, when you find one, some kind of bug fall on you from the sky,the bug will not go after attacking you once and if you pass through it a second time, he will attack you again. You can know where the bugs are by using a detector.

There are four kind of bugs: R-Bugs: This bug return some of your digimons to the base H-Bugs: This takes your EP by the triple B-Bugs: This takes 100 bits by one step Z-Bugs: This bug Replace the free spaces for carry digimons

Item	Price	What it is
l I	(Bits) 	used for
 B-x"x"xxL1 	300 	Destroy B-bugs Range C
 B-x"x"xxL2	600 	Destroy B-bugs Range B
B-x"x"xxL3	 1500 	Destroy B-bugs Range A
H-x"x"xxL1	300	Destroy H-bugs Range C
H-x"x"xxL2	600 	Destroy H-bugs Range B
H-x"x"xxL3	 1500 	Destroy H-bugs Range A
R-x"x"xxL1	300 	Destroy R-bugs Range C
R-x"x"xxL2	600 	Destroy R-bugs Range B
 R-x"x"xxL3	 1500 	Destroy R-bugs Range A
 Z-x"x"xxL1 	300 	Destroy Z-bugs Range C
 Z-x"x"xxL2	 600 	Destroy Z-bugs Range B
 Z-x"x"xxL3	 1500 	Destroy Z-bugs Range A
	·	_ ·

Electric grounds: Sometimes you may notice that the ground is coloured and shiny with different colours. You need to upgrade your wheels so that you could on this coloured ground. Of course you will be injured by the electricity unless you use items to destroy it.There are also five types of colours.

Item	Price	What it is
	(Bits)	used for
	I	[
xx"xxxxxL1	500	Destroy yellow
		E.grounds
		I
xx"xxxxxL2	1000	Destroy green
	1	E.grounds

	xx"xxxxxL3	1500 	Destroy blue E.grounds
 	xx"xxxxxL4	 2000 	 Destroy violet E.grounds
 	xx"xxxxxL5	 2500 	 Destroy red E.grounds

Parts sold in the car shop:

You will realise that car parts are very important in the digimon world 2. So you better learn fast and know which parts to buy and what is the price. Some parts are more expensive than 99999 Bits. At here, I will explained to you that the parts are classified into nine types. Each types are very important and they are the batterys, charger, pockets, pickers, breakers, bug killer, digimon catching device, detector and DM devices. That are all the parts that I know.

Battery: This is the part that defines the amount of HP in your car and There are three types of batteries, small, medium and large. So the more expensive the battery, the more HP you will have. You could also upgrade your parts if you have the money.

S = small

- M = Medium
- A = Large

Item	Price	What it is
	(Bits) 	used for
 xxxEGL1 	 1000 	Provide 800 HP S size
xxxxx"EGL1	2500 	Provide 1200 HP S size
xxx"-EGL1	5000 	Provide 1600 HP S size
xx"xxEGL1	20000	Provide 2000 HP S/M size
 x"xxxxEGL1 	30000	Provide 2400 HP M size
 xxx"-xEGL1 	40000	Provide 2800 HP M size
x"xx"-xEGL1	80000 	Provide 3200 HP M/A size
 x"x"xxEGL1 	95000 	Provide 3600 HP A size
x"xxx"EGL1	99000 	Provide 4000 HP A size

Charger: This is the part that defines MP in the car and there are a few items that you buy the digital city's car shop. Here is a list of items. Charger could also be upgrade if you have the money.

Item	Price	What it is
	(Bits)	used for
l	l	_
xxx"DxxL1	500	Provide 500 EP
		S/M/A size
l		_
x-xxDxxL1	1000	Provide 1000 EP
		S/M/A size
xxxDxxL1	10000	Provide 3000 EP
		A size
l	I	_

Pockets: This is the part that give you the amount of spaces to put your items and bring it during the quest. There are lots of items that you can buy in the digital city. The mechanic there are the best. Pockets can also be upgrade if you have the money. Here is a list of pockets.

Item	Price	What it is
	(Bits) 	used for
	300 	Provide 4 spaces S/M/A
 x"xxxxVxx 	 5000 	Provide 5 spaces S/M/A
 xxxx-Vxx 	 7000 	Provide 6 spaces S/M/A
xxx-xxxx 	500 	Provide 8 spaces S/M/A
 xxxx"xxx	 3000 	Provide 16 space S/M/A
 xxxxx"xxx 	 6000 	Provide 24 space S/M/A
 xxxxx"xxx 	 10000 	Provide 32 space M/A

Pickers: This is the part that can be use to throw the bomb on the ground away and there are classified into three kinds, small, medium and large. There are three types of bombs and that is why you need buy better pickers.

A = green explosive bomb

B = grey explosive bomb

C = red light explosive bomb

Item	Price	 What it is
	(Bits)	used for
	(BICS)	
 xxx"xxx"	2000	Throw A bomb
	2000	S/M/A
		5/M/A
 xxxxxxxx	4000	Throw A bomb
	1	S/M/A
XX-XXXX"	8000	Throw A/B bomb
		S/M/A
l	l	_
xxxxxx"	14000	Throw A/B/C bomb
		M/A
xxx"xx-x	3000	Throw A bomb
	1	S/M/A
x"xxx-x	5000	Throw A/B bomb
		S/M/A
Ι	Ι	_II
x"xxxx-x	9000	Throw A/B bomb
	1	S/M/A
x-x"-x-x	15000	Throw A/B/C bomb
	1	M/A
	1	
· · · · · · · · · · · · · · · · · · ·	· ·	_ ` '

Breakers: This is the part that destroy the barriers such as E.barriers, walls. It is very useful as there are many traps in the dungeon. So this part could not be left out.

	Item		Price	What it is
		Ι	(Bits)	used for
				l
	XXXXXXXX	Ι	3000	Breaking barriers

Bug-killer: This is the part which destroy the bugs and it is not so important. But if you have the money, try this item.

	Item		Price		What it is	
			(Bits)		used for	I
_				I		
	x"x"xxx"x		3000		Killing Bugs	
_						

Digimon Catching Device: This is the part which is use to catch the all kinds of digimons. It is free after you save angemon.

	Item		Price		What it is	
		I	(Bits)		used for	

				Ι_		
	xx-x-x"x		1000		catching	digimon
1		I		L		1

Detector: There are many kind of detector and you could buy in the car shop.

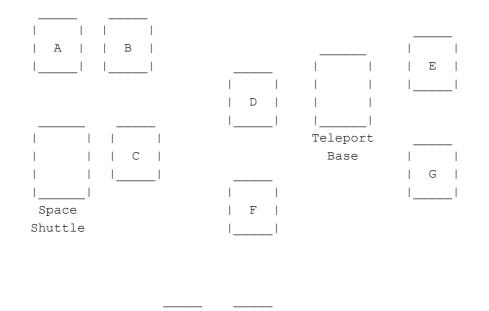
Item	Price	What it is
	(Bits)	used for
		I
XXXXXXXX"	1000	S/M/A
	1	L1
		1
XXXXX"XXX"	2000	S/M/A
		L2
xxxxx"xxx"	4000	S/M/A
		L3

DM devices: This is device which help to upgrade the detector.

	Item		Price		What it is	
		Ι	(Bits)		used for	
_						
	DMxxxx-	I	10000		shown above	
_						

That is the end of my item lists. I will not be updating this item list because I had already stated almost all the items in the shops. So see me if you have any problems with this game.


```
* * * * * * * * * * * * * * * * * * *
The First World Map
```

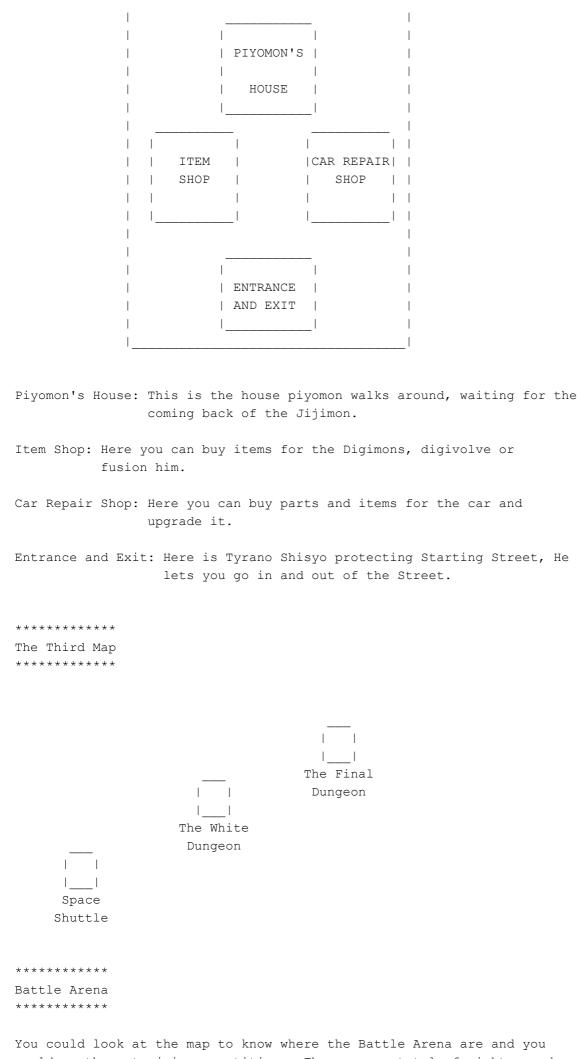


1

1

H | | I





could go there to join competitions. There are a total of eight rounds. Each round consists of three battles with different people challenging you to a fight. They will try all their might to win you. In some part of the story, you need to go to the battle arena to earn some badges. These badges increase your ranking and let your leader trusts you that you could do it. If you want to join these competitions, you have to have the money and three digimons to meet the minimum requirements. Here are a series of items that you will win after winning the rounds.

The Competition	Price	What Item you
(no.)	(Bits)	will win
1	500	XXXXX"EGL1
2	1000	XXXXXXXX"
۱۱		
3	1500	JP chip
۱۱ ۱ 4	2000	
1	2000	
ا۱ ۱ 5 ۱	2500	x"x"xxx-xL1
6	3000	xxxxxxL1
7	3500	Power chip
۱۱		l
8	4000	EXP chip

Here is a list of digimons that you will fight.

First competition - 1st round - Toy Agumon, Patamon, Gizamon 2nd round - Wheelmon, Ganimon, Kunemon 3rd round - Tentomon, Piyomon, Wheelmon Second competition - 1st round - Elecmon, Gottsumon, Plantmon 2nd round - Otamamon, Devimon, Gazimon 3rd round - Raremon, Gabumon, Peaguinmon Third competition - 1st round - Drimogemon, Unimon, Birdramon 2nd round - Airdramon, Garurumon, Unimon 3rd round - Angemon, Pointmon, Mushroomon Fourth competition - 1st round - Shellmon, Mojyamon, Cactusmon 2nd round - Bakemon, Branchmon, Wiz-Bakemon 3rd round - Tyranomon, Kentarumon, Monochromon Fifth competition - 1st round - Tailmon, Firemon, Devidramon 2nd round - Gesomon, Devimon, Robot 3rd round - Dark Birdramon, Garurumon, Stripunimon Sixth Competition - 1st round - 3 Bomberman 2nd round - Angewoman, Lilymon, Etamon 3rd round - Phantomon, Myotismon, Megaseadramon Seventh Competition - 1st round - Garudamon, X-Veemon, Mammon 2nd round - Megaseadramon, Dark Monzaemon, Giromon 3rd round - Evil Flower, Chicken King, Pumpmon Eighth Competition - 1st round - Wheelmon, Pinochiomon, Picodevidramon 2nd round - Metal Mamemon, Bomberman, Bomberman King

3rd round - Jijimon, Holydramon, Marine Angemon This is all the information that I can provide to all of you. So if you have any doubts about the Battle Arena, you could email to me. ****** Credits ****** I would like to Thanks my brother for providing me the names of the digimons that I have forgotten and special thank to my friend Rayvin Goh for providing me the information on the evolution of digimons. Thank to WWW.Gamefaqs.com for publishing my guide. I will updated my guide in about a one month time. This is the last time I update my guide so see you. Bye. All websites that have already gain my permission can publish my guide. Thanks all those who are watching my guide and special thanks to my supporters. I will not be playing this game anymore and will be publishing

This document is copyright Tony See and hosted by VGM with permission.

other guides.