

WARNINGS Read Before Using Your Sega Dreamcast Video Game System CAUTION Anyone who uses the Sega Dreamcast should read the operating manual for the software and console before operating them. A

HEALTH AND EPILEPSY WARNING Some small number of people are susceptible to epileptic seizures or loss of consciousness when exposed to certain flashing lights or

responsible adult should read those manuals together with any minors who will use the Seas Dreamcast before the minor uses it. light patterns that they encounter in everyday life, such as those in certain television images or video games. Those soltures or loss of consciousness may occur even if the person has never had an applicatic seizure.

If you or anyone in your family has ever had symptoms related to epilepsy when exposed to flashing lights, consult your doctor prior to using Sena Dreamcast

In all cases, parents should monitor the use of video games by their children. If any player experiences dizziness, blurred vision, eye or muscle twitches, loss of consciousness, discrientation, any involuntary movement or convulsion, IMMEDIATELY DISCONTINUE USE AND CONSULT YOUR DOCTOR BEFORE RESUMING PLAY.

To reduce the possibility of such symptoms, the operator must follow these safety precautions at all times when using Sepa Dreamcast: . Sit a minimum of 6.5 feet away from the television screen. This should be as far as the length of the controller cable

. Do not play if you are tired or have not had much sleep . Make sure that the room in which you are playing has all the lights on and is well lit.

. Stop playing video games for at least ten to twenty minutes per hour. This will rest your eyes, neck, arms and fingers so that you can continue comfortably playing the game in the future.

OPERATING PRECAUTIONS

To prevent personal injury, preperty damage or malfunction: . Refere removing disc he sure it has stonged spinning.

. The Sega Dreamcast GD-ROM disc is intended for use exclusively on the Sega Dreamcast video game system. Oo not use this disc in anything other than a Sees Dreampast console, especially not in a CD player.

. Do not allow figureroughs or dirt on either side of the disc

. Avoid bending the disc. Do not touch, smudge or scratch its surface. . Do not modify or enlarge the center hold of the disc or use a disc that is cracked, modified or repaired with adhesive tape.

. Do not write on or apply anything to either side of the disc.

. Store the disc in its oneinal case and do not expose it to high temperature and humidity. . Do not leave the disc in direct sunlight or near a radiator or other source of heat.

. Use lens cleaner and a soft dry cloth to clean disc, wiping gently from the center to the edge. Never use chemicals such as benzene

and paint thinner to clean disc. PROJECTION TELEVISION WARNING

Still pictures or images may cause permanent picture tube damage or mark the phosphor of the CRT. Avoid repeated or extended use of video games on large-screen projection televisions

SEGA DREAMCAST VIDEO GAME USE

This GD-RDM can only be used with the Sega Dreamcast video game system. Do not attempt to play this GD-ROM on any other CD player doing so may damage the headphones and/or speakers. This game is licensed for home play on the Sega Dreamcast video game system only. Unauthorized cogying, reproduction, rental, public performance of this game is a violation of applicable laws. The characters and events portrayed in this game are purely fictional. Any similarity to other persons, fiving or doad, is purely coincidental

TABLE OF CONTENTS

CHECKPOINTS/OBJECTIVES 8 CHAMPIONSHIP • • 11 MINI CHAMPIONSHIP •• 16 ARCADE RACE 16

MULTIPLAYER 17

HINTS AND TIPS .22

STARTING THE GAME

1. Insert your SOUTH PARK RALLY Sega Dreamcast" Specific Disc into your Sega Dreamcast console 2. Plug your Sega Dreamcast Controller Into Controller Port A

title screen

NOTE: SOUTH PARK RALLY is a 1-4 player game". Before turning the Sega Dreamcast power ON, connect the controller or other peripheral equipment into the control ports of the Sega Dreamcast

3. Switch on the nower to your Sega Dreamcast Unit

4. You will be prompted to select a VMU on which to save your progress in the game. Insert the VMU into Port A, Slot 1 of your Sega Dreamcast Controller Each saved game requires 8 blocks of memory. If you do not have a VMU inserted on it does not have adequate blocks to save the game data, you will be alerted but may continue plaving

While saving a game file, never turn OFF the Sega Dreamcast power, remove the memory card or disconnect the controller

To return to the title screen at any point during game play while using the Dreamcast Controller press and hold the A B X Y and START BUTTONs. This will cause the Sega Dreamcast to soft-reset the software and display the

To return to the title screen at any point during game play while using the Race Controller, simultaneously press and hold the A. B and START BUTTONS. This will cause the Dreamcast to soft-reset the software and display the title screen

*Purchase additional controllers (sold separately) to play with two or more people Operation with incompatible controllers is not guaranteed. VISUAL MEMORY UNIT (VMU) SEGA DREAMCAST HARDWARE UNIT CONNECTOR OPEN BUTTON RITTO LCO SCREEN unit ON o SLEEP RUTTON MODE BUTTON

like these parts to connect the Seco Desampast Controller or other peripheral equipment. From left to right are CONTROL PORT A, CONTROL PORT B. CONTROL PORT C. AND CONTROL PORT O. Use each port to connect controller

NOTE: CONTROL PORT can also be referred to as PORT

Never disconnect the VMU / VMs while performing a battle or exchanging data when connected to another VMUVM. Also note that leaving two VMU / VMs connected for a long period of time will considerably shorten the life of the batteries.

R RITTON

A BUTTON

THIRMS DAD - A BUITTON DIRECTIONAL BUTTON -(D-BUTTON) START BUTTON Never touch the Analog Thumb Pad or DIGUT TRIGGER Triggers L/R while turning the Sega TRIGGER (TRIGGER R) Dreamnast nower ON Doing so may disput the controller initialization procedure and result in malfunction. Operation with incompatible controllers is not guaranteed

STEEDING WHITEI

B BUTTON



into Excension Societ 1 of the Sera Dreamcast Controller the Jump Park / Whration Park does not lock into place and may fall out during game play or otherwise inhibit game operation.



When using the Race Controller, never touch the steering wheel or left and night levers when furnity) the Sona Drozmrast numer (NI) Dainn so may rise at the initialization recreding and regult in molfunction if productment is not properly content out we the Collina's menu. If the bondle or levers are accidentally moved while human the power ON, immediately him the power OFF and ON again making sure not to touch the Bace Controller.

INTRODUCTION

Don't you just love the holiday season? The residents of **SOUTH PARK** dol And to commenorate each and every holiday, they hold a sweet kart race. Get in the spirit by racing Stan, Cartman, Kyle, Kenny and their fellow residents through the streets of **SOUTH PARK** as they battle for truth, justice and some underwear!

MENU

At the title screen, press the **START BUTTON**. You will see a menu with these choices:

Championship Race through the holidays in SOUTH PARK!

Mini Championship Fly through the streets of South Park in this race to the finish!

Arcade Race Hone your skills in individual races!

Multiplayer Blow someone's butt off!

Options Audio/Video/Controller and Game Setups

Exit

OPTIONS

To set options, toggle through selections with the ANALOG DIRECTIONAL PAD or DICITAL DIRECTIONAL PAD to highlight an option category and press the A BUTTON to go to that menu. On the menu, which is the provided the provided by the provided the provided by the provided b

ANALOG THUMB PAD or DIRECTIONAL BUTTON. When

done, highlight EXIT and press the A BUTTON to return

to the previous menu (or press the **B BUTTON**).

If you are using the Race Controller, toggle through selections with the + and - BUTTONS and make your selections using the A BUTTON. Turn the STEERING WHEEL LEFT or RICHT to cycle through settings and confirm using the A BUTTON

AUDIO

Audio Output Choose Stereo or Mono sound.

Music Toggle between ON or OFF.

Music Test Pick a delightful ditty from our playlist.

Music Volume Raise or lower the music volume

Effects Volume Raise or lower the sound effect volume.

Effects Test Try out some of the great sound effects!

Speech Test Listen to the voices of those nutty SOUTH PARK characters! Unlock this by earning a cheat code.

CONTROLLER CONFIG

Players 1-4. Use this option to set controls to your liking. Simply highlight an action and press the A BUTTON to select it. Then press the button you wish to perform that action you wish to perform that action.

Vibration Turn the vibration ON for some earth shakin' fund

GAME OPTIONS

Pickups Turn pick ups ON or OFF.



Best Times View your best Mini Championship times for each race and in total

Random Checkpoints Set to ON (checkpoints appear in different spots) or OFF (checkpoints always appear in the same place). Some races are not affected. Unlock this by earning a cheat code.

Number of Arcade CPU Cars Choose how many computer controlled opponents you'll face, from 1-5.

Multiplayer CPU Cars When ON, CPU controlled cars join the fun in multiplayer races.

CPU Character Type Choose to play against different characters. Choices are Random, Kids #1, Kids #2, Adults #1, Adult #2 and Cameo. 2P Splitscreen In a 2 player game, choose to play with the screen split horizontally or vertically.

Exit Return to the main Options screen.

CHEAT SHEET

View your unlocked items and see what's left to accomplish! Available when unlocked

LOAD GAME

Load unlocked characters, tracks, races, options and controller configs. SAVE GAME

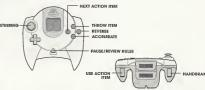
Save unlocked characters, tracks, races, options and controller configs.

CREDITS View a list of the talented and demented people who brought you this game.

EXIT

Return to the main menu.

DEFAULT CONTROLS









THE SCREEN

Here's all the info you'll ever need:

- Player Status Icons (color of background matches color of icon on map)
- Action Items
- Ourrent Objective
- Map

the finish!

Circle Shows Puck Location



CHECKPOINTS/OBJECTIVES

During your scenic tour of SOUTH PARK, you will notice large numbered, colored checkpoints. If you check the objectives for each race, some will require you to run over these checkpoints to complete a lap. For example, Rally Days #1 asks that you run over 4 checkpoints in numerical order to complete a lap. Additionally, other race objectives require you to pick up, collect or dring off items at checkpoints.

Keep this in mind as you race to



CAME MODES CHOOSE FROM FOUR MODES:

CHAMPIONSHIP Compete against your neighbors in the spirit of

MINI CHAMPIONSHIP Be the first to race to the finish in this no-holds-barred contest!

the holiday!

ARCADE RACE Select individual scenarios to hone your skills!
MULTIPLAYER You and your compatriots can duke it out in any unlocked scenario or in an Ass Battle!

SELECT DUDE

Move using the ANALOG DIRECTIONAL PAD or DIGITAL DIRECTIONAL PAD to choose which dude will carry you to victory and press the A BUTTON to confirm your selection.

SELECT DUDE







WHEN YOU START A NEW GAME, THE FOLLOWING CHARACTERS ARE AVAILABLE:

1. STAN







7. OFFICER BARBRADY

8. UNCLE JIMBO





Other cars can be unlocked in Championship, Some by merely winning, others for harder and more daring stunts.

GO ALREADY!

OK...vou've chosen Championship and chosen a car. In Championship. that's all you need to do—the game automatically chooses the track you'll compete on. In all other modes, however, you get to select the track of your choice. Do so by cycling through the tracks with the ANALOG DIRECTIONAL PAD or DIGITAL DIRECTIONAL PAD then pressing the A BUTTON to select it.

CHAMPIONSHIP

Compete against your fellow SOUTH PARK natives with love on Valentine's Day! With pride on the Fourth of July! With cleaning products during Spring Cleaning! To help you succeed in your goal. here is an outline of the tasks ahead.

RALLY DAYS #1

This is a race to the finish! Cross all four checkpoints in numerical order. This is counted as a lap. Complete 3 laps to complete this race.









RALLY DAYS #2
Find and collect the trophy. Race to the checkpoint flashing on the screen. The first player to cross checkpoint four with the trophy after all checkpoints have been crossed in order is the winner.

COW DAYS

Everyone has Mad Cow Disease and there's only enough antidote for one of you! Hold on to the cure until you are disease-free to win!





VALENTINE'S DAY

Find the bow and arrow. Shoot your fellow man (or woman) with a love arrow (you'll know they've been shot because their indicator arrow will disappear). Be the first to shoot them all to come up roses in this event.



0 00 00	
galler all all all all all all all all all al	Check here if this is a
g ∰	
٠.	

From:

11 U Madm 12 U NEXT Generation 13 U Nintenda Pawer 14 U Official Sega Diearnoast Magazine

1922 U Spin 1923 U Sports Illustrated 1924 U St. far Kids 1925 U Stuff 1926 U Unoffical Sega

new address.	FIRST CLASS POSTAGE HERE



WARRANTY REGISTRATION ACCLAIM ENTERTAINMENT INC ONE ACCLAIM PLAZA

GLEN COVE NY 11542-9007

SPRING CLEANING

Grab a pair of underpants and cross the checkpoints three times in numerical order. Be warned! There aren't enough undergarments for all of the racers so hold on to your shorts!





READ-A-BOOK DAY

Chicken Lover has been pardoned to promote literacy. While he's out, you must protect the chickens! Collect up to 4 chickens and deposit them at the drop-off point near the Police Station. Bump or shoot opponents to grab their chickens. The first contestant to save 10 chickens rules!



The Easter Bunny has dropped SOUTH PARK's eggs all over the mountain. Be the first to collect 20 Easter eggs to win. Luckly, your fellow racers can't steal your eggs in this race!





BIG GAY ALS BIG GAY PINK LEMONADE

Each table will, randomly, request a glass of that cool refreshing drink. Be the first to deliver your 4 glasses of pink lemonade to the correct table to win.



Collect the ultra-sophisticated laser device and charge it up on all four checkpoints. Cross all four of these checkpoints with the



FOURTH OF JULY

Race over the checkpoints in numerical order. When all four checkpoints have been activated, you've completed a lap. The first player to complete 3 laps is the winner!



Grab up to 4 candies at a time and take them to the candy check. Drop-off the most candies before curfew to win!





THANKSGIVING

Yum, yum! Eat 'em up! Collect 20 Thanksgiving turkeys for the poor and ring the bell to attract your well-deserved media attention to win this race. Since this is a charity race, turkeys can't be stolen from other racers.



Find and collect the present. Race to the checkpoint flashing on the screen. The first player to cross checkpoint four with the present after all checkpoints have been crossed in order is the winner.









MILLENNIUM NEW YEAR'S EVE As foretold by Nostradamus and THE SOUTH

PARK Enquirer, Satan is going to destroy the world on the Millennium New Year's Eve. To achieve this goal, Satan must charge his Dimensional Key for 2 minutes. Grab that key and hold onto it for 2 minutes to win!

MINI CHAMPIONSHIP

Mini Championship is where you let your hair down and ride! Choose any unlocked character and race to the finish. Remember, this is a straight up racing mode where the only objective is to be first! All of the Rally tracks that you've unlocked in Championship are available to tear your friends a new asphalt!

ARCADE RACE

Practice your skills as you race with any character, on any track and any objective that you've unlocked in Championshipl Hey, we'll give you a break and unlock one track and race more than you've finished in Championship just so you can practice before the big game.



MULTIPLAYER

Race your friends in this fast paced multiplayer mode (as well as all scenarios you've unlocked in Championship)!

ASS BATTLE

Each player starts with four asses floating around their cart. Use Action Items to shoot the ass off of your opponents. Be the last man standing with at least one ass and you're the Winner!



ACTION ITEMS

You'll need some help to knock those obviously lacking in the appropriate holiday spirit out of the race. These Action Items may just do the trick!

The Action Items in **SOUTH PARK RALLY** are broken up into different groups. You can tell them apart by their box color. When you pick up a box of a certain color, you get a random gadget.

All Action Items are activated by pressing the LEFT TRIGGER except for the Terrance Turbo, Weight Gain 4000, Mr. Hankey, Pink-eye, Spooky-Vision and Caffeine which are activated instantly when collected

YELLOW BOX ITEMS

MR. MACKEY BALLOON HEAD GADGET

This item fires a psychedelic peace sign at the player. If it hits, the player's head expands and they float up above the earth!



BARF

Create a puddle of fun as you watch your opponents slow down to a crawl as they attempt to drive through your splat. of sticky goo!



MR. HANKEY Mr. Hankey will protect you from danger, whether from bad Action Items or items fired at you



Unleash the whirlwind of destruction that is Kitty! When you fire Kitty at your fellow racers. Kitty will home-in and blow them out of the way!





The alien anal probe comes out of your driver's rear and fires a tracking laser that makes your opponents sing-a



EXPLOSIVE DIARRHEA Explosive diarrhea has the smallest range of all the mines, but the most punch!



WEIGHT GAIN 4000

This pickup drastically increases your mass, allowing you to ram through opponents with impunity. Beefcake!

RED BOX ITEMS

CHOCOLATE SALTY BALLS

Are your opponents starting to look like they could use a pick-me-up? Well, let them suck on some Chocolate Salty Balls while you whiz to victory!



Hitting rats makes the road extremely slippery with a wet, sloppy trail of blood. Dangerous, yes. Funny...yes!







HERPES

This lovely pick-up will win your opponents a date with Frida the hooker (whether they want it or not!). Unfortunately for them, she'll leave them with a fond remembrance of their time together - herpes! Just like in life, herpes is with you to the end and multiple trips with Frida will open multiple red dots

GREEN BOX ITEMS

CHEESY POOFS

Cheesy Poofs are a bouncing, scattering set of projectiles that explode into a cloud of cheese dust when they strike!



MEXICAN STARING FROG

When deployed, this mine turns all in its vicinity to stone. Player momentum is locked and they lose control. Use it when someone is hot on your tail!



PHILLIP PHART

for a longer shot

You control this gas-powered turbo. Save it for when you need that extra burst to bring up the rear!



UNDERWEAR GNOMES

Underwear Gnomes march out, track their target and collect. pickups and action items from opposing players then





WATER BALLOON The water balloon is a mortar-style projectile that strikes your opponents with a big splash. Hold down the FIRE BUTTON



DECOY COW

The decoy cow is a fake cow that, when dropped, looks like all the other cows. Should a racer bump into the decoy cow. it will rupture, sending the car flying!



Automatically zooms your car to blazing speeds in a double cappuccino blitz



SPARKY THE DOG

When released. Sparky will chase the nearest car, grab on and stop the car cold with animal passion.

ASSORTED ITEMS





Spooky-Vision can appear in any box at any time, so beware! Spooky-Vision will bring up a vision of a scary face to block your view and prevent you from seeing the road!



Pinkeye is the rarest and most powerful of the pick-ups. It turns around all players (except the one who picks it up), reverses their steering, makes their eyes pink and puffy and reduces their reaction time.



Vou must know the track. Practice going around the map in Mini Championship to find the best route, note where the checkpoints are and practice the jumps. Place mine pick-ups strategically (i.e., drop the Decoy Cow in with the real cows) to really throw your opponents for a loop! There's an Extra Credit Coin on every level of Championship. If you're really low in the rankings, stop trying to win and find the coin...and do better next time! Make sure you keep an eye on the map, read 'Pucks (e.g., the

NOTES

chickens in Read-A-Book Day or the candy in Halloween' tend to spontaneously appear. Try to go for the pucks that don't have any CPU opponents near them as they're quite good at snapping up the prize!

For the hottest hints and codes on ACCLAIM Titles:

Please call 1-900-407-Tips(8477)

The cost of the call is \$.95 per minute.

You must be 18 or have parental permission and have a touch-tone phone.

Total Made and Total Mario Parameter Parameters and Mario M Garden College





ACCLAIM® LIMITED WARRANTY

his software program is recorded is free from deflects in materials and workmanship for a period of nirety (90) depts from the date of purchase. This ACCAMA software program is sold* as is, without copress or indeed warranty of any kind, and ACCAMA is not liable for any losses or damages of any kind resulting from use of his program. ACCAMA graves for a period or ineity (90) days to either repair or replace. All to Signife or large, any ACCLAMA software product, postage pad, with poor of date of purchase, at its Factory Service Centre. Replacement of the software product, free of chage to the original purchaser (except for the cost of returning the software product). It is the lactent of our liability.

This warranty is not applicable to more warrant learn. This warranty shall not be applicable and shall be void if the defect in the ACCAMA software product the arisen through above, untreaspeable use, midredoment or expect. THIS WARRANTY IS N. IML 20 FALL OTHER WARRANTES AND IML OTHER REPRESENTATIONS OR

ACCLAIM warrants to the original purchaser only of this ACCLAIM software product that the medium on which

CLÂMAS OF ANY NATURE SHALL BE BINDING ON OR DISLIGATE ACICLÂMA. ANY IMPLIED WARRANITIES APPLICA-LEE OT THIS SOFTWAYE PRODUCT, NICHOMBY WARRANITIES OF HEROCHATISHAY WHO ETHERS FOR A PRA-TICLAR PURPOSE, ARE LIMITED TO THE NINETY (90) DAY PERDO DESCRIBED AROVE. IN NO EVENT WILL ACICLÂMB EL LIALE FOR MAY SPÉCULA, INCIDENTA, OR DOWNEGUENTIAL DAMAGE SERSULTING FROM POS-SESSON, USE OR MALFUNCTON OF THE ACICLÂMA SOFTWARE PRODUCT. Some states do not allow limitations as to how long an implied warrany lasts and/or exclusions or limitations of incidental or consequential damages so the above limitations and/or exclusions of liability may onle apply to you. This warranty gives you specific rights, and you may also have wher rights with a vary from

This warranty shall not be applicable to the extent that any provision of this warranty is prohibited by any

federal, state or municipal law which cannot be pre-empted.

Repairs/Service after Expiration of Warranty-If your software product requires repair after expiration of the 90-day Limited Warranty Period, you may contact the Consumer Service Department at the number.

state to state

listed below. You will be advised of the estimated cost of repair and the shipping instructions.

Acclaim Hotline/Consumer Service Department (516) 759-7800

South Park TM & © 2000 Cornedy Central. All Rights Reserved. Acclaim® & © 2000 Acclaim Entertainment, Inc. All Rights Reserved. South Park Bally Developed by Tantalus Interactive, All Rights Reserved. Chef's Luv Shack

Developed by Acclaim Studios Austin, All Rights Reserved, Marketed by Acclaim, Distributed by Acclaim Distribution, Inc., Dne Acclaim Plaza, Glen Cove, NY 11542-2777.

www.acclaim.com

ESRR RATING

This product has been rated by the Entertainment Software Rating Board. For information about the ESR8 rating, or to comment about the appropriateness of the rating, please contact the ESR8 at 1-800-771-3772.

by an expected at the Gallerian of Technolous Tiles. Exp descreament and the Developal Leef, are becoming in HEAD, four of Hearts, TO Ean 2012, for Hearton, CA.

10.75. As light showed in Symptometer A love, their selection at a test of Anni Alberta Species, and the selection at a test of Anni Alberta Species, and the selection at the selection

